BOOK > DIRECT ENGAGEMENT REPORT

Start Date End Date 12/1/2021 12/31/2021

BOOK > DIRECT RESULTS PAGE

ENGAGEMENT

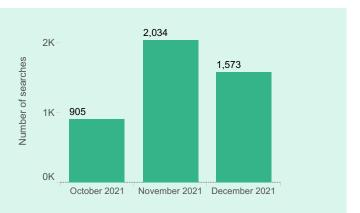
Searches 1,573

Desktop 67.6 Properties Viewed on Average
Mobile 55.6 Properties Viewed on Average

Book > Direct Network Desktop 36.9 Properties Viewed Book > Direct Network Mobile 32.2 Properties Viewed

Bounce Rate 28.95%

Book > Direct Network Bounce Rate 27.77%



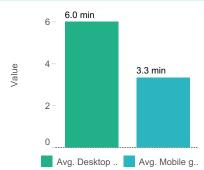
DURATION

Overall 4.3 min

Desktop 6.0 min

Mobile 3.3 min

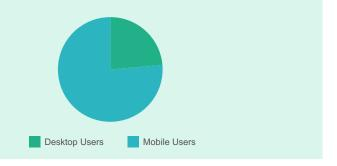
Global Average Overall: 3.3 min Global Desktop Average: 4.2 min Global Mobile Average: 2.7 min



DEVICE BREAKDOWN

Desktop 23.6% Mobile 76.4%

Global Average on Desktop: 34.2% Global Average on Mobile: 65.8%



TOTAL REFERRALS TO PROPERTIES: 1,039

Overall Search to Referral Ratio 66.05%

Desktop 137.28% Mobile 50.70%

BOOK>DIRECT NETWORK SEARCH TO REFERRAL RATIOS

Overall 63.01% Desktop 140.32% Mobile 36.50%

