BOOK > DIRECT ENGAGEMENT REPORT

Start Date 1/1/2022

End Date 1/31/2022

BOOK > DIRECT RESULTS PAGE

ENGAGEMENT

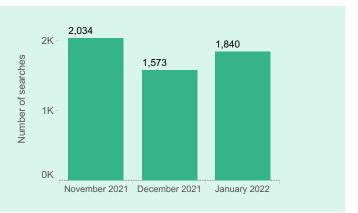
Searches 1,840

Desktop 83.6 Properties Viewed on Average Mobile 79.9 Properties Viewed on Average

Book > Direct Network Desktop 39.5 Properties Viewed Book > Direct Network Mobile 34.6 Properties Viewed

Bounce Rate 30.44%

Book > Direct Network Bounce Rate 29.40%



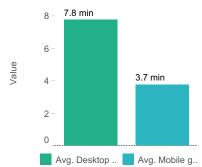
DURATION

Overall 5.1 min

Desktop 7.8 min

Mobile 3.7 min

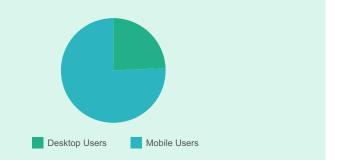
Global Average Overall: 3.7 min Global Desktop Average: 4.8 min Global Mobile Average: 3.0 min



DEVICE BREAKDOWN

Desktop 24.3% Mobile 75.7%

Global Average on Desktop: 38.5% Global Average on Mobile: 61.5%



TOTAL REFERRALS TO PROPERTIES: 1,503

Overall Search to Referral Ratio 81.68%

Desktop 179.03% Mobile 57.02%

BOOK>DIRECT NETWORK SEARCH TO REFERRAL RATIOS

Overall 71.86% Desktop 148.27% Mobile 39.06%

