# BOOK > DIRECT ENGAGEMENT REPORT

**Start Date** 3/1/2022

End Date 3/31/2022

## **BOOK > DIRECT RESULTS PAGE**

## **ENGAGEMENT**

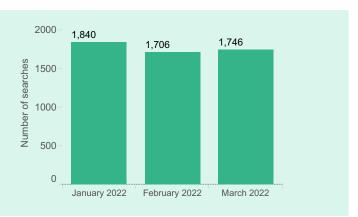
Searches 1,746

Desktop 70.8 Properties Viewed on Average
Mobile 54.1 Properties Viewed on Average

Book > Direct Network Desktop 43.8 Properties Viewed Book > Direct Network Mobile 39.0 Properties Viewed

Bounce Rate 27.36%

Book > Direct Network Bounce Rate 31.24%



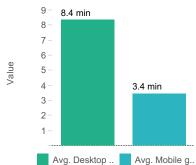
### **DURATION**

Overall 5.1 min

Desktop 8.4 min

Mobile 3.4 min

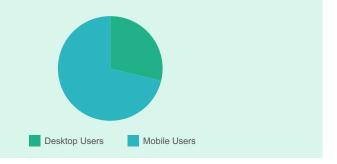
Global Average Overall: 3.8 min Global Desktop Average: 4.8 min Global Mobile Average: 3.1 min



#### **DEVICE BREAKDOWN**

Desktop 28.8% Mobile 71.2%

Global Average on Desktop: 40.5% Global Average on Mobile: 59.5%



#### **TOTAL REFERRALS TO PROPERTIES: 1,608**

Overall Search to Referral Ratio 92.10%

Desktop 229.95% Mobile 50.60%

### BOOK, DIRECT NETWORK SEARCH TO REFERRAL RATIOS

Overall 75.36% Desktop 141.63% Mobile 38.35%

