BOOK > DIRECT ENGAGEMENT REPORT

Start Date End Date 11/1/2021 11/30/2021

BOOK > DIRECT RESULTS PAGE

ENGAGEMENT

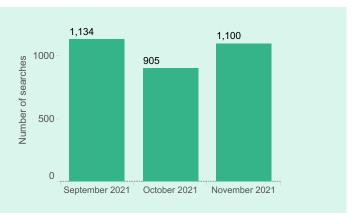
Searches 1,100

Desktop 71.9 Properties Viewed on Average Mobile 46.3 Properties Viewed on Average

Book > Direct Network Desktop 39.8 Properties Viewed Book > Direct Network Mobile 33.3 Properties Viewed

Bounce Rate 27.98%

Book > Direct Network Bounce Rate 26.60%



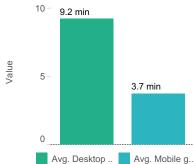
DURATION

Overall 5.7 min

Desktop 9.2 min

Mobile 3.7 min

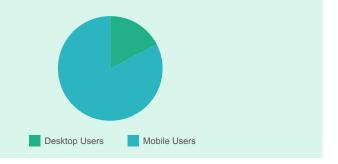
Global Average Overall: 3.4 min Global Desktop Average: 4.4 min Global Mobile Average: 2.8 min



DEVICE BREAKDOWN

Desktop 17.4% Mobile 82.6%

Global Average on Desktop: 35.2% Global Average on Mobile: 64.8%



TOTAL REFERRALS TO PROPERTIES: 863

Overall Search to Referral Ratio 78.45% Desktop 307.32%

Mobile 55.91%

BOOK, DIRECT NETWORK SEARCH TO REFERRAL RATIOS

Overall 69.07% Desktop 148.43% Mobile 41.72%

