BOOK > DIRECT ENGAGEMENT REPORT

Start Date 10/1/2021

End Date 10/31/2021

BOOK > DIRECT RESULTS PAGE

ENGAGEMENT

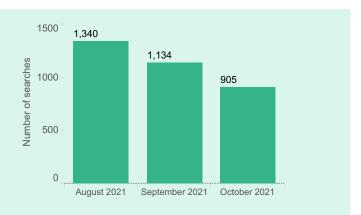
Searches 905

Desktop 89.6 Properties Viewed on Average
Mobile 77.2 Properties Viewed on Average

Book > Direct Network Desktop 41.1 Properties Viewed Book > Direct Network Mobile 35.7 Properties Viewed

Bounce Rate 27.40%

Book > Direct Network Bounce Rate 27.80%



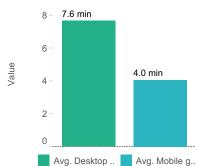
DURATION

Overall 5.3 min

Desktop 7.6 min

Mobile 4.0 min

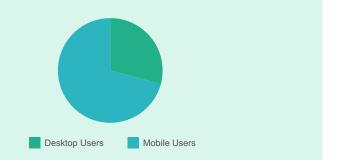
Global Average Overall: 3.7 min Global Desktop Average: 4.6 min Global Mobile Average: 3.1 min



DEVICE BREAKDOWN

Desktop 29.1% Mobile 70.9%

Global Average on Desktop: 35.9% Global Average on Mobile: 64.1%



TOTAL REFERRALS TO PROPERTIES: 971

Overall Search to Referral Ratio 107.29% Desktop 178.78%

Mobile 56.25%

BOOK, DIRECT NETWORK SEARCH TO REFERRAL RATIOS

Overall 73.09% Desktop 148.51% Mobile 41.66%

